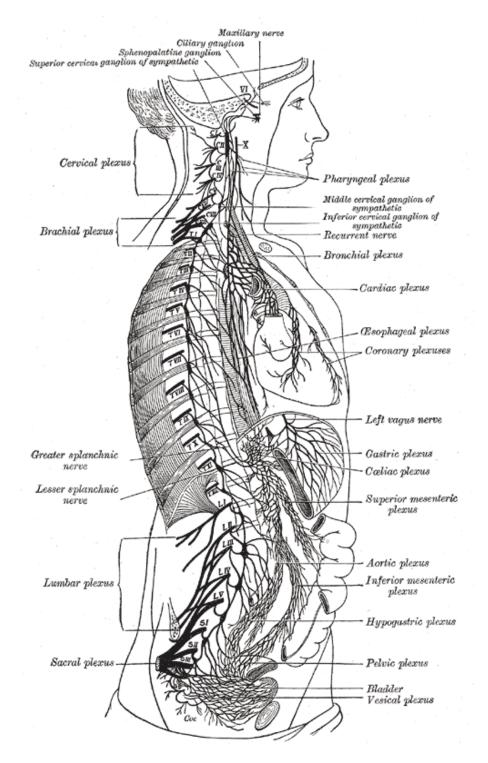
ANATOMY SKETCHES





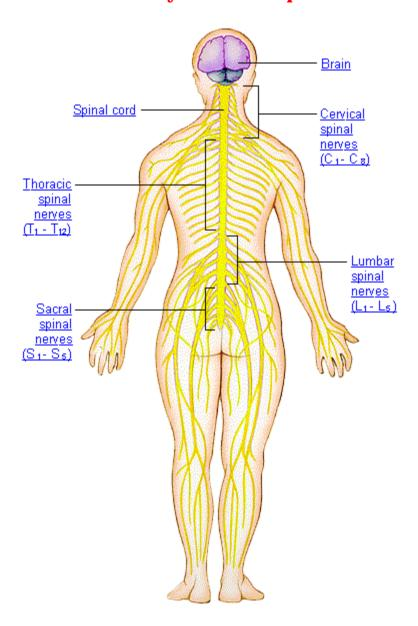
The Sympathetic Nerves

Henry Gray (1825–1861). Anatomy of the Human Body. 1918

The **sympathetic nervous system** innervates all the smooth muscles and the various glands of the body, and the striated muscle of the heart. The efferent sympathetic fibers which leave the central nervous system in connection with certain of the cranial and spinal nerves all end in sympathetic ganglia and are known as **preganglionic fibers.** From these ganglia postganglionic fibers arise and conduct impulses to the different organs. In addition, afferent or sensory fibers connect many of these structures with the central nervous system.

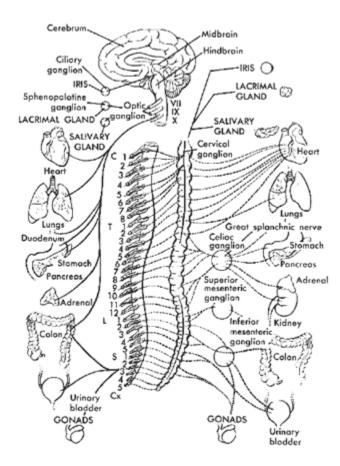
The right sympathetic chain and its connections with the thoracic, abdominal, and pelvic plexuses. (After Schwalbe.)

Anatomy Sketch Source: http://www.bartleby.com/107/214.html

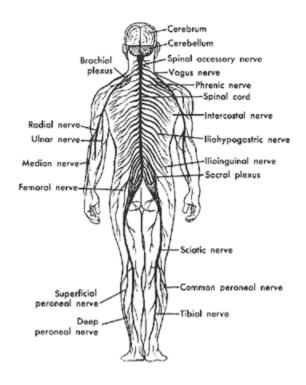


The Nervous System - Groups of Nerves

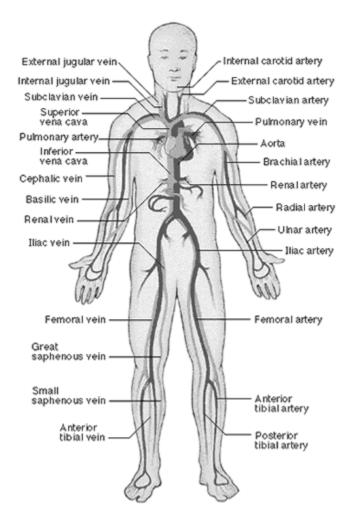
Your nervous system is composed of the central nervous system, the cranial nerves, and the peripheral nerves. The brain and spinal cord together form the central nervous system. The cranial nerves connect the brain to the head. The four groups of nerves that branch from the cervical, thoracic, lumbar, and sacral regions of the spinal cord are called the peripheral nerves. **Anatomy Sketch Source:** <u>http://www.ama-assn.org/insight/gen_hlth/atlas/atlas.htm</u>



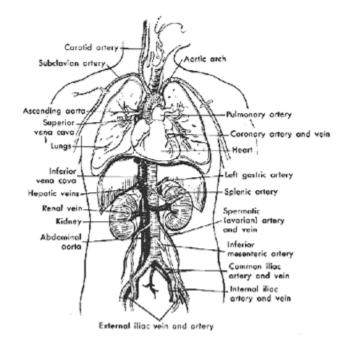
The Human Parasympathetic Nervous System



Peripheral Nervous System

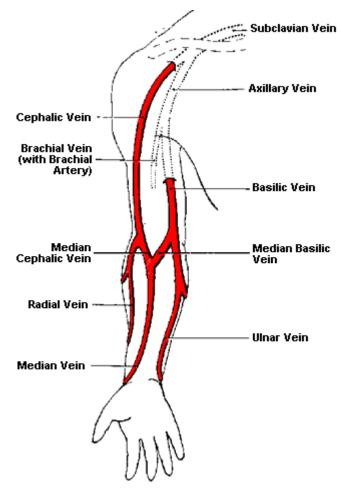


The Circulatory System



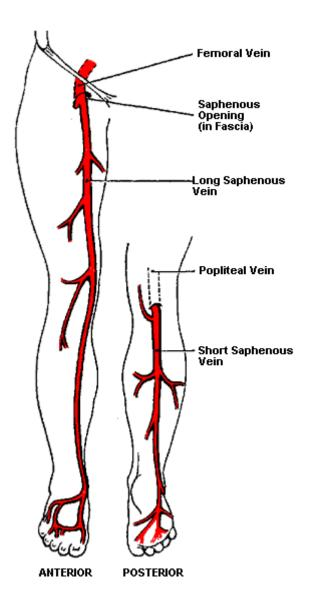
Arteries & Veins of the Mid and Upper Body

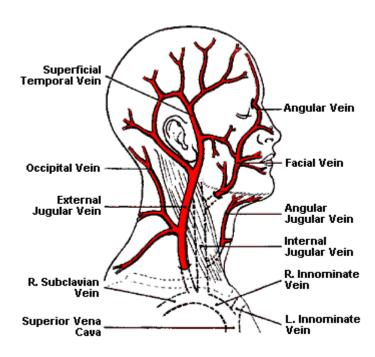
Veins of the Right Arm



Superficial veins of the right upper limb

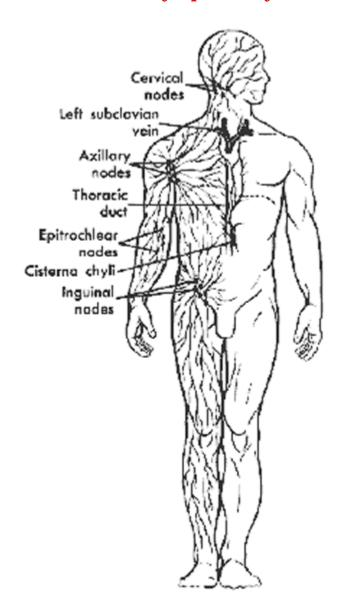
Veins of the Anterior & Posterior Leg



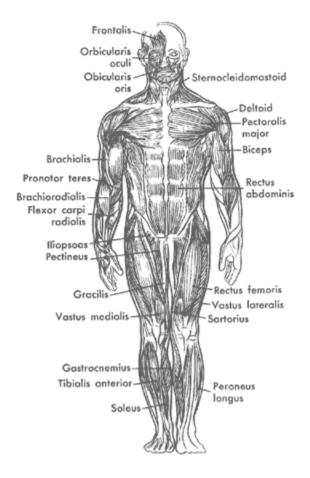


Veins of the Head & Neck

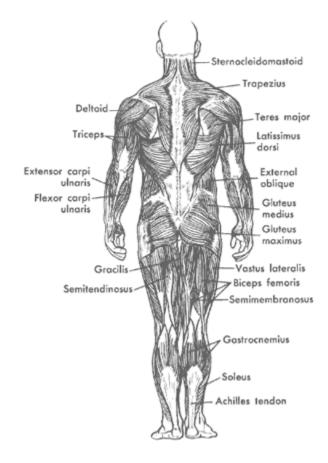
The Human Lymphatic System



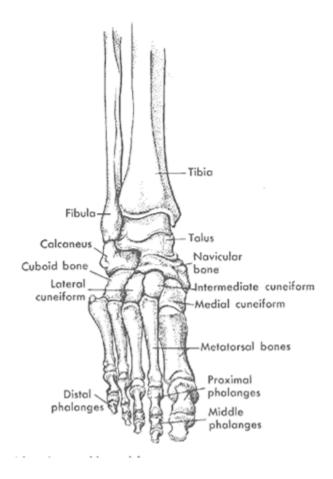
The Main Anterior Muscles of the Human Body



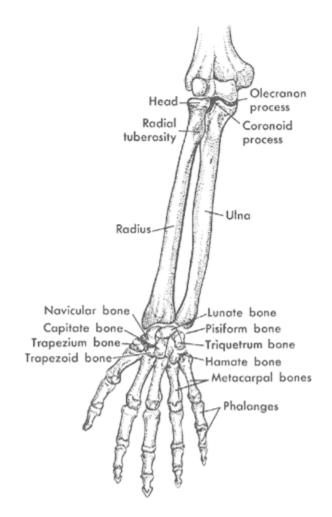
The Main Posterior Muscles of the Human Body



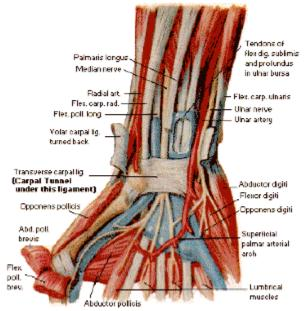
The Ankle



Features of the Forearm & Hand

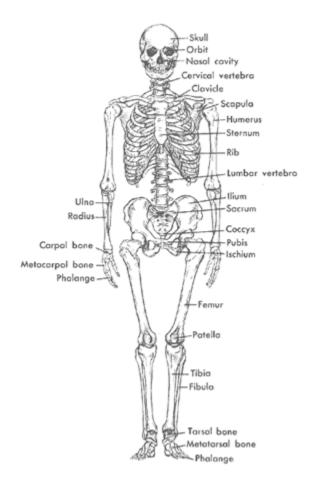


Wrist

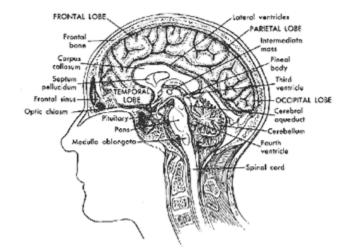


© Copyright, Clinical Symposia, Ciba Pharmaceutical Company.

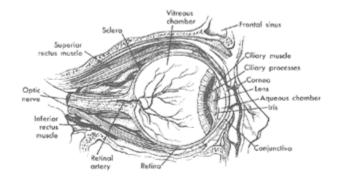
The Human Skeleton



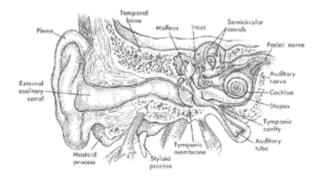
The Human Brain



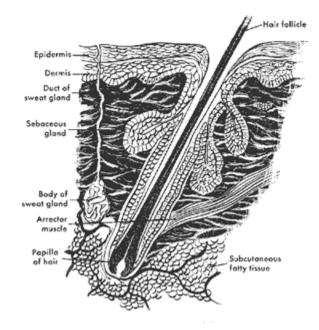
The Human Eye



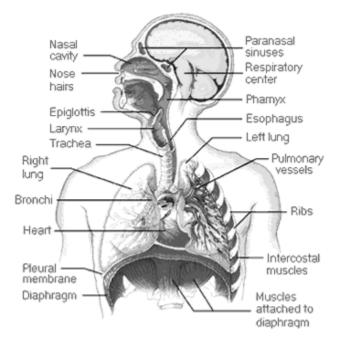
The Human Ear



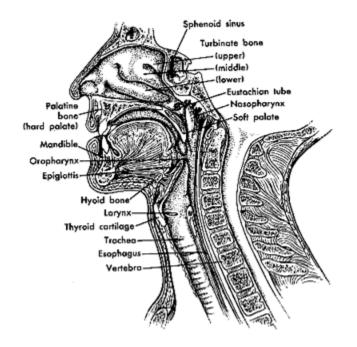
Cross-Section of the Human Skin



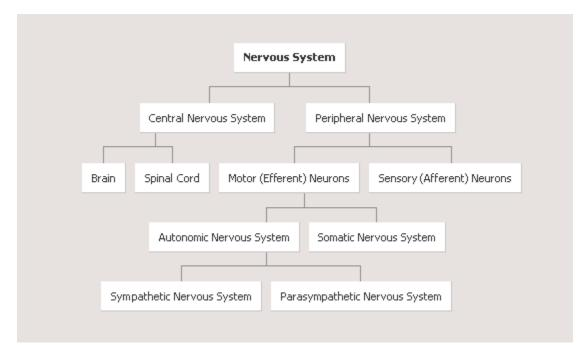
Respiratory System



Upper Respiratory Tract

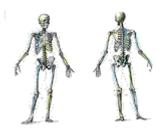


Nervous System Organization



Anatomy Sketches Source:

http://www.medword.com/anatomy.html



Also please visit Human Anatomy Online at:

http://www.innerbody.com/htm/body.html